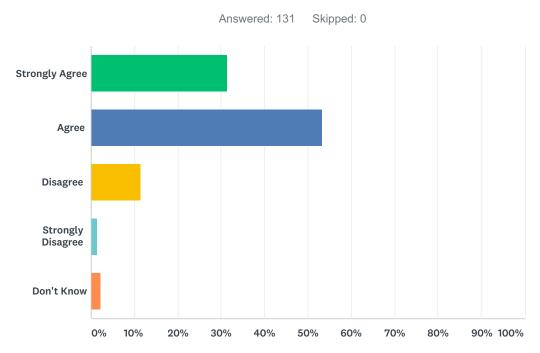


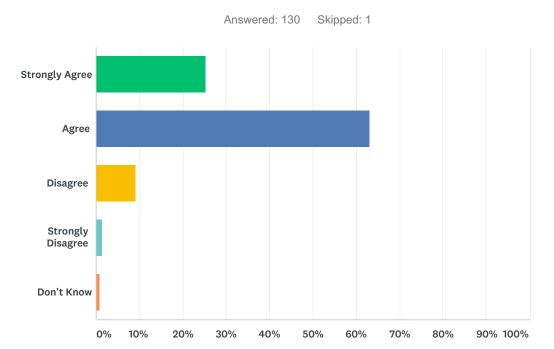
Q1 My child is happy at school

ANSWER CHOICES	RESPONSES	
Strongly Agree	28.24%	37
Agree	62.60%	82
Disagree	7.63%	10
Strongly Disagree	1.53%	2
Don't know	0.00%	0
TOTAL		131



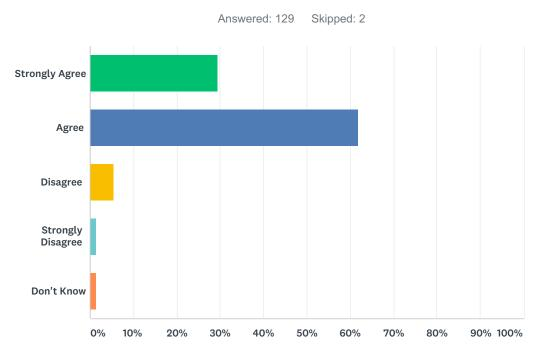
Q2 My child feels safe at school

ANSWER CHOICES	RESPONSES	
Strongly Agree	31.30%	41
Agree	53.44%	70
Disagree	11.45%	15
Strongly Disagree	1.53%	2
Don't Know	2.29%	3
TOTAL		131



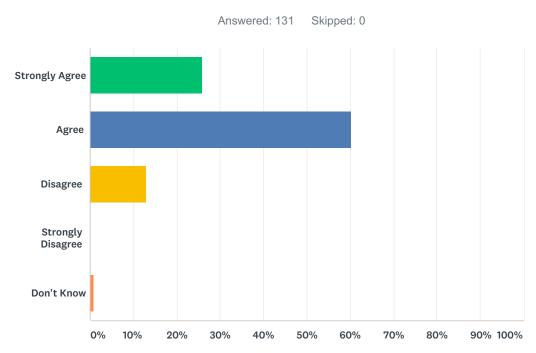
Q3 My child receives a well-balanced and varied education

ANSWER CHOICES	RESPONSES	
Strongly Agree	25.38%	33
Agree	63.08%	82
Disagree	9.23%	12
Strongly Disagree	1.54%	2
Don't Know	0.77%	1
TOTAL		130



Q4 My child is taught well at school

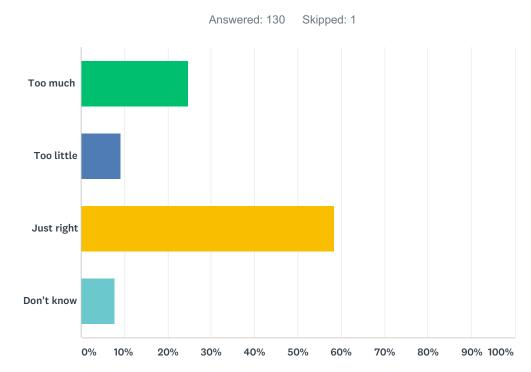
ANSWER CHOICES	RESPONSES	
Strongly Agree	29.46% 3	88
Agree	62.02% 8	0
Disagree	5.43%	7
Strongly Disagree	1.55%	2
Don't Know	1.55%	2
TOTAL	12	9



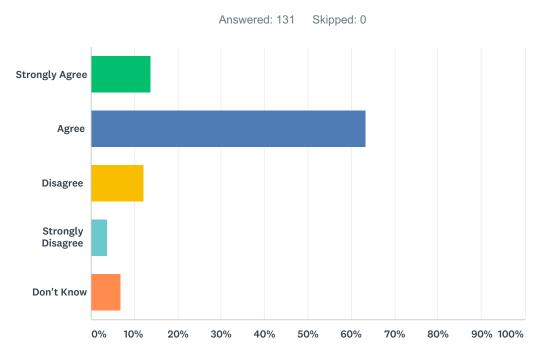
Q5 My child makes good progress at school

ANSWER CHOICES	RESPONSES	
Strongly Agree	25.95%	34
Agree	60.31%	79
Disagree	12.98%	17
Strongly Disagree	0.00%	0
Don't Know	0.76%	1
TOTAL		131

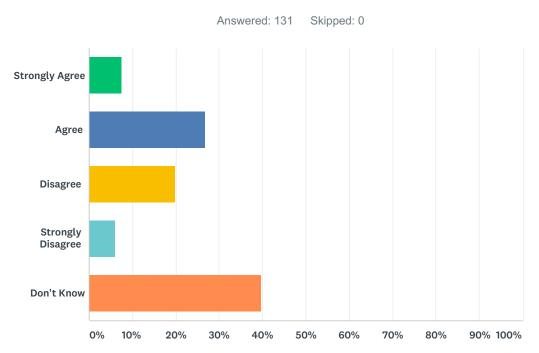
Q6 My child receives the appropriate amount of homework for their age



ANSWER CHOICES	RESPONSES	
Too much	24.62%	32
Too little	9.23%	12
Just right	58.46%	76
Don't know	7.69%	10
TOTAL		130

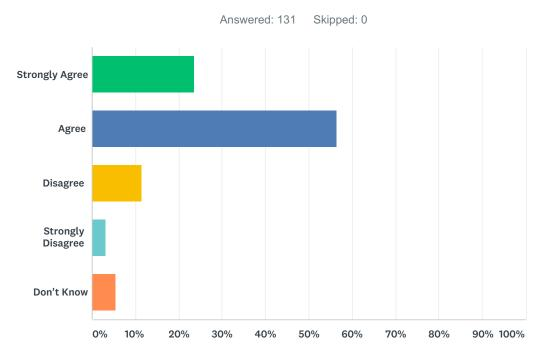


ANSWER CHOICES	RESPONSES	
Strongly Agree	13.74%	18
Agree	63.36%	83
Disagree	12.21%	16
Strongly Disagree	3.82%	5
Don't Know	6.87%	9
TOTAL		131



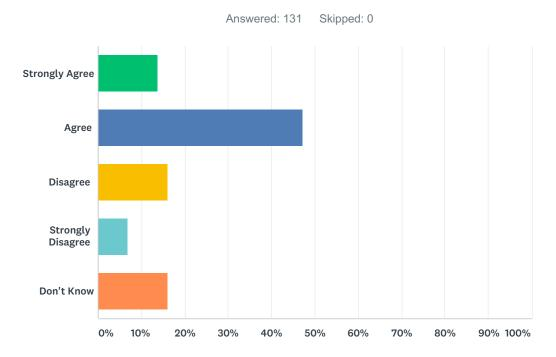
Q8 Birch Hill deals effectively with bullying

ANSWER CHOICES	RESPONSES	
Strongly Agree	7.63%	10
Agree	26.72%	35
Disagree	19.85%	26
Strongly Disagree	6.11%	8
Don't Know	39.69%	52
TOTAL		131



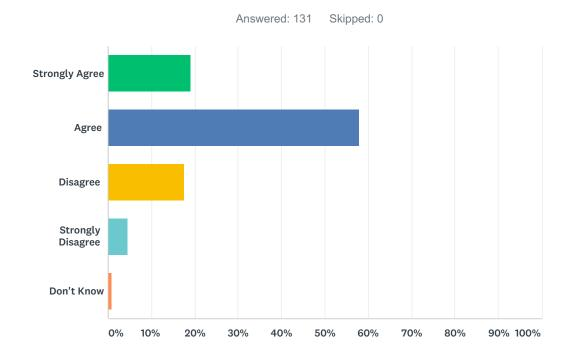
Q9 Birch Hill is well led and managed

ANSWER CHOICES	RESPONSES	
Strongly Agree	23.66%	31
Agree	56.49%	74
Disagree	11.45%	15
Strongly Disagree	3.05%	4
Don't Know	5.34%	7
TOTAL		131



Q10 The school responds well to my concerns, when raised

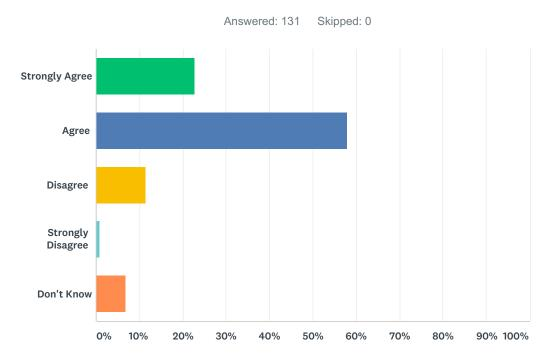
ANSWER CHOICES	RESPONSES	
Strongly Agree	13.74%	18
Agree	47.33%	62
Disagree	16.03%	21
Strongly Disagree	6.87%	9
Don't Know	16.03%	21
TOTAL		131



Q11 I receive valuable information from the school about my child

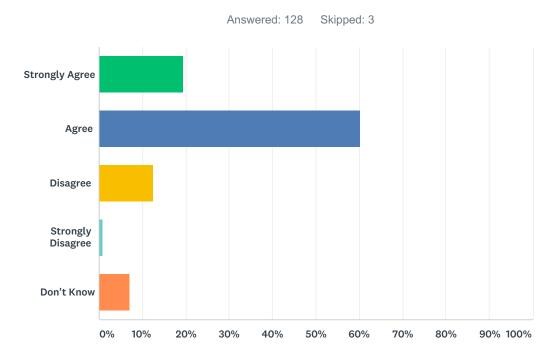
ANSWER CHOICES	RESPONSES	
Strongly Agree	19.08%	25
Agree	58.02%	76
Disagree	17.56%	23
Strongly Disagree	4.58%	6
Don't Know	0.76%	1
TOTAL		131

Q12 My child knows when they have done well at school and are suitably rewarded



ANSWER CHOICES	RESPONSES	
Strongly Agree	22.90%	30
Agree	58.02%	76
Disagree	11.45%	15
Strongly Disagree	0.76%	1
Don't Know	6.87%	9
TOTAL		131

Q13 The school organises a good range of visits and extra activities



ANSWER CHOICES	RESPONSES	
Strongly Agree	19.53%	25
Agree	60.16%	77
Disagree	12.50%	16
Strongly Disagree	0.78%	1
Don't Know	7.03%	9
TOTAL		128

Q14 Following up on our catering survey, Birch Hill is keen to involve all children with school meals. How can we improve the meals/service for your child?

Answered: 62 Skipped: 69

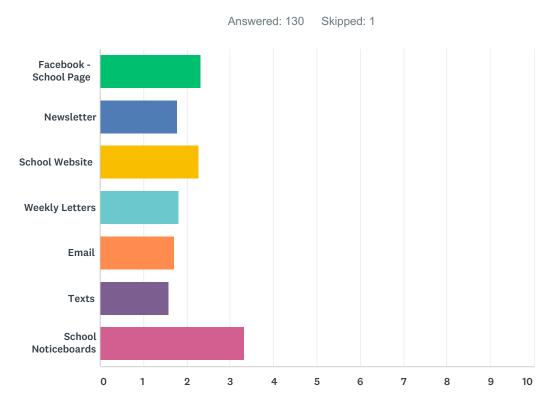
Q15 We are reviewing our School Improvement Plan. Please give your thoughts on the school's strengths.

Answered: 52 Skipped: 79

Q16 What aspects of the school would you like to see improved over the next 1 year, 3 years and 5 years?

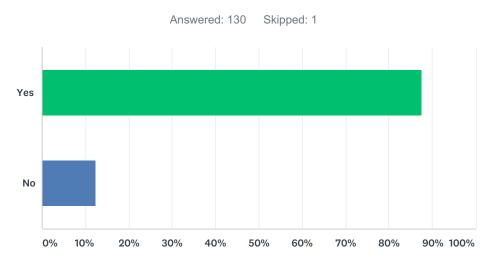
Answered: 55 Skipped: 76

Q17 We are always looking at ways to improve communication with parents/carers. Please rank how useful you find the different forms of communication we use.

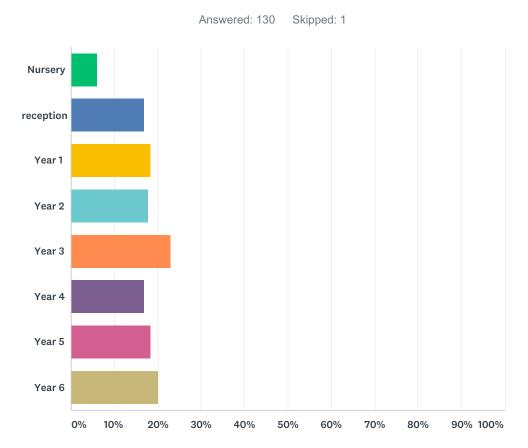


	1 STRONGLY AGREE	2 AGREE	3 DISAGREE	4 STRONGLY DISAGREE	5 DON'T KNOW	TOTAL	WEIGHTED AVERAGE
Facebook - School Page	26.56% 34	45.31% 58	10.94% 14	3.91% 5	13.28% 17	128	2.32
Newsletter	36.92% 48	53.85% 70	6.92% 9	0.00% 0	2.31% 3	130	1.77
School Website	17.97% 23	54.69% 70	17.19% 22	3.13% 4	7.03% 9	128	2.27
Weekly Letters	33.60% 42	57.60% 72	5.60% 7	0.80% 1	2.40% 3	125	1.81
Email	41.09% 53	51.16% 66	5.43% 7	0.00% 0	2.33% 3	129	1.71
Texts	48.06% 62	47.29% 61	2.33% 3	0.78% 1	1.55% 2	129	1.60
School Noticeboards	11.02% 14	22.05% 28	22.05% 28	13.39% 17	31.50% 40	127	3.32

Q18 Would you recommend Birch Hill Primary School to another parent?



ANSWER CHOICES	RESPONSES	
Yes	87.69%	114
No	12.31%	16
TOTAL		130



Q19 I have children in:

ANSWER CHOICES	RESPONSES	
Nursery	6.15%	8
reception	16.92%	22
Year 1	18.46%	24
Year 2	17.69%	23
Year 3	23.08%	30
Year 4	16.92%	22
Year 5	18.46%	24
Year 6	20.00%	26
Total Respondents: 130		